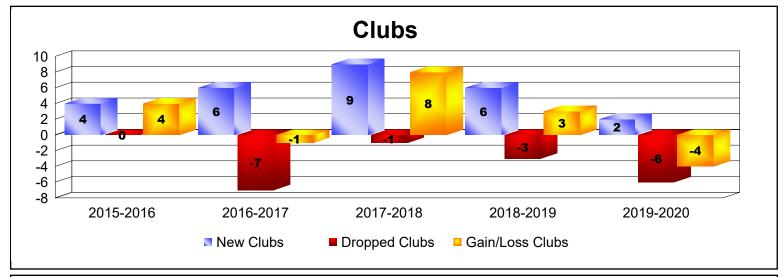
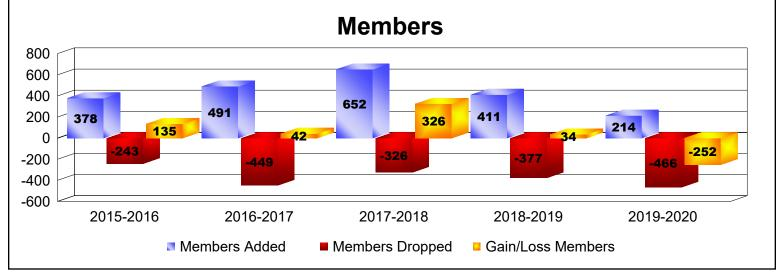
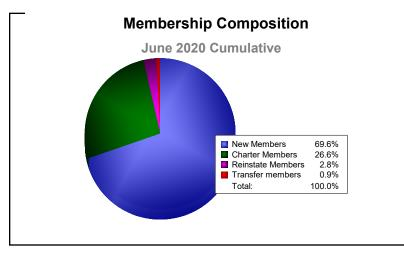
District B 3

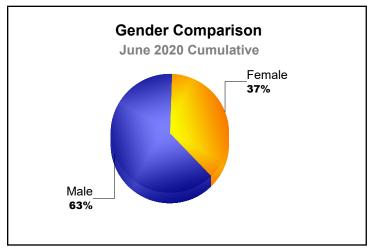
As of June 2020 Cumulative

Year	New Clubs	Dropped Clubs	Gain/ Loss Clubs	New Members	Charter Members	Reinstate Members	Transfer Members	Total Member Added	Total Members Dropped	Gain/ Loss Members
2015-2016	4	0	4	228	113	35	2	378	-243	135
2016-2017	6	-7	-1	299	182	7	3	491	-449	42
2017-2018	9	-1	8	426	214	6	6	652	-326	326
2018-2019	6	-3	3	244	146	17	4	411	-377	34
2019-2020	2	-6	-4	149	57	6	2	214	-466	-252
Average	5	-3	2	269	142	14	3	429	-372	57









MBR0065 Page 1 of 1 7/7/2020 3:39:35AM